

Electric - Qmax 95 m³/h - 1583 l/min (418 USgpm) - Hmax 16 m (52 ft) Code 8381064130



Indicative picture of the product

## **Product Data**

Suction port

Threaded - 3" ISO 228 (BSP)

Delivery port

Threaded - 3" ISO 228 (BSP)

Omax

95 m<sup>3</sup>/h - 1583 l/min (418 USgpm)

Hmax

16 m (52 ft)

Solids handling

40 mm (1,5 ")

Motor power

5,5 kW - 7,5 HP

Motor type

IEC standard

Winding for inverters

**Cast iron frame** 

Motor brand

**WEG W22 Premium** 

Weight

112 kg

## Close-coupled self-priming centrifugal pump with electric motor

## **Characteristics**

The J series self-priming centrifugal pumps are used in applications where a rapid priming capacity is required from demanding suction heights combined with the ability to transfer and manage polluted fluids, dirty and abrasives with suspended large diameter solids. The system is based on an inspectable pump casing which also acts as a water tank allowing a first quick priming without auxiliary systems, simplifying management of the system and reducing the time for maintenance. Within the physically permitted suction height limits, J pumps are a more comfortable and reliable solution than submersible pumps and vertical submersed impeller pumps.

## **Benefits**

#### 1) Rapid self-priming

Without foot valve up to a height of 7.5 m (24.5 ft)

#### 2) High resistance

To abrasive liquids which are turbid and sandy

#### 3) Semi-open impeller

High thickness casting impact resistant

#### 4) Wear plate

Easily replaceable cast iron wear plate, front to the impeller

#### 5) Easy maintenance

Removable front cover for direct access to the impeller

## **Applications**

#### Industry

clean, dirty, sandy, muddy, neutral, alkaline, acidic liquids; low viscous petroleum products, solvents even if dirty; milk of lime, caustic soda; washing, cooling, recirculation, smoke scrubbing.

#### Treatment:

pumping polluted corrosive wastewater containing sand, mud or solids in suspension; dosing neutralizing liquids; pumping out settled sludge.

#### Naval

loading and unloading; bilge pumping; washing, firefighting, stripping, sanitary duty and circulation.

#### Agriculture:

surface irrigation; liquid manure oxygenation; transfer and spraying liquid manure or fertilizers; distribution of liquid animal feed; transfer of wine must; washing.

Varisco S.r.I. has certified its Quality, Environment and Safety Management System in accordance with the requirements of the international standard ISO 9001-14001-45001, recognized by the Lloyd Register.



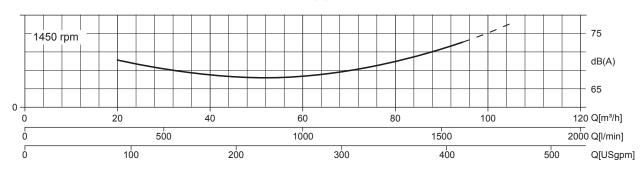
## **PERFORMANCE CURVES**

Test according to UNI EN ISO 9906 standard - level 2B Test liquid: clean water, density 1.000 kg/m³ Spherical solids handling: D.40 mm (1,5 ")

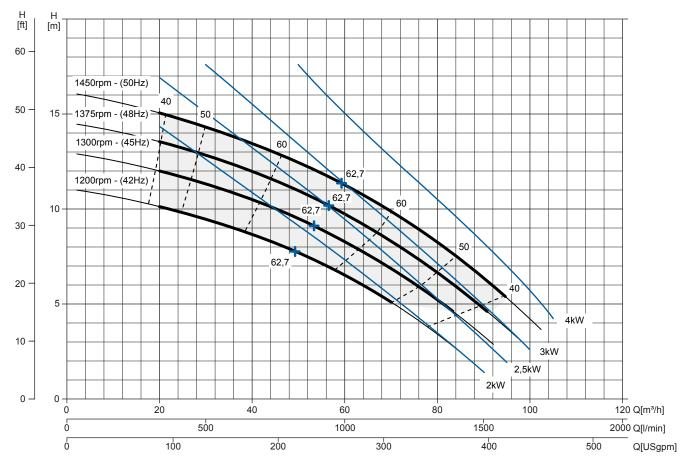
Priming time (2.900 rpm): **26s from 1,5 m (5 ft)** Installed power: **5,5 kW - 7,5 HP (1450 rpm)** 

## **Noise Curve**

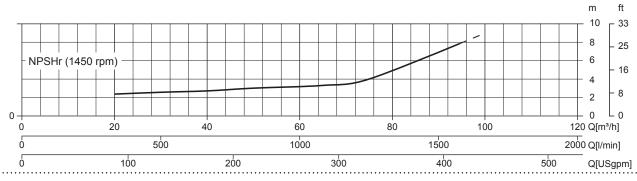
#### dB(A)=max noise level at 1 m



## **Multiple Speed Curve**



## **NPSHr Curve**





## **TECHNICAL DATA**

_		
п	 100	-
~	 111	T)

Pump model	J 3-210 G20
Qmax [1,450 rpm]	95 m³/h - 1583 l/min (418 USgpm)
Hmax [1,450 rpm]	16 m (52 ft)
Suction port	Threaded - 3" ISO 228 (BSP)
Delivery port	Threaded - 3" ISO 228 (BSP)
Impeller type	Semi-open, 3 vanes
Solids handling	40 mm (1,5 ")
Casing	cast iron EN 1561 EN-GJL-200
Impeller	cast iron EN 1563 EN-GJS-500
Wear plate	cast iron EN 1561 EN-GJL-200
Non-return valve	Check-valve, PTFE
Shaft	Steel C45E EN 10083-2
Mechanical seal	Tungsten carbide / Silicon carbide
Elastomers	PTFE
Lubrication	Grease

## Motor

• • • • • • • • • • • • • • • • • • • •		• • • • • • • • • • • • • • • • • • • •	
Mains supply (Three-phase)	380 VD/660 VY ± 5%	400 VD/690 VY ±10%	415 VD ± 5%
Frequency (Nominal speed)		50 Hz ± 3% / 1.450 rpm	
Absorbed current	10,8/6,24 A	10,5/6,11 A	10,4/6 A
Starting Current Is/In	7.5	8.3	8.8
Efficiency (100%)	89,6% ( IE3 )	89,7% ( IE3 )	89,8% ( IE3 )
Model		WEG W22 Premium	
Standards		IEC 60034-1	
Construction		cast iron, TEFC	
Mounting arrangement		IM 2001 B35	
No. poles		4	
Rated power		5,5 kW - 7,5 HP	
Degree of protection		IP55	
Markings		CE, UL, CSA, EAC	
Insulation class/Temperature		F/80°K	
Duty type	Varial	Continuous - S1 ble - suitable for inverter use (30-50 Hz	<u>z</u> )
Temperature sensors		PTC, available as option	

## Arrangement

Model	Close-coupled N
Dimensions	341 x 830 x 490 mm (13 x 32 x 19")
Coating	Polyurethane enamel, average thickness of 100 μm
Color	RAL 5010 blue (standard)
Features	Close-coupled with rigid coupling "N"
Height connection	0,3 m (12")

## **Optionals**

Flanged ports DN80 PN16 EN1092-2 Type B	cod. 10042784
Flanged ports 3" ANSI B16.1 Class 125 R.F.	cod. 10042819
Automatic mechanical seal greaser	cod. 10008316
Integrated VSD motor inverter	Available by 2021

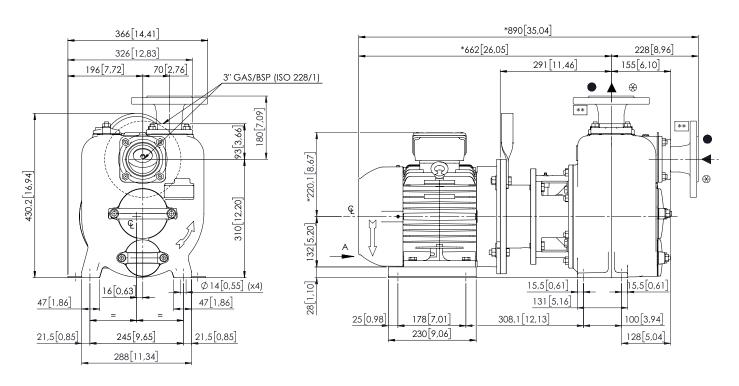
#### Weigh

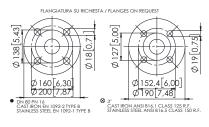
Net weight	112 ka

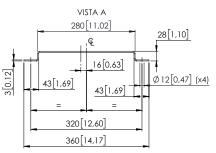


## **DIMENSIONS**

mm [in]







## **PACKAGING DIMENSIONS**

#### **Dimensions**

JE 3-210 G20 NT41 (L x W x H mm) Gross weight (pump + packing)

720 x 270 x 480 + BOX 122 Kg

